TOSHIBA



e-BRIDGE PLUS FOR ID CARD

- Easily scan and print copies of Identification documents such as ID Cards, Drivers Licenses and Passports
- Both front and rear sides are output and scaled onto the one page
- Send to Print, E-mail, Network
 Drive and USB or in combination
- Send to automated processing systems
- Simple to use and customisable

A SIMPLE SOLUTION TO A CHALLENGING PROBLEM

e-BRIDGE Plus for ID Card streamlines the task of scanning ID cards on your Toshiba MFP.

This app helps to quickly scan both sides of an ID document and automatically saves them onto the same page layout with options then to print copies. Store them as a one-page PDF in a pre-defined location on your network, email or USB thumb drive.

e-BRIDGE Plus applications are designed to make your working life easy and productive.

Just some examples:

Child Care: Visitors ID, Contractor Licenses Construction:
Contractors Licenses, Drivers Licenses, Visa
Education: Visitors ID, Contractor Licenses, Staff ID
Healthcare: Visitors ID, Licenses, Staff ID, Medical Cards
Vehicle Hire - Drivers Licenses, Passports
Equipment Hire - Drivers Licenses
Real Estate - Drivers Licenses, Passports, Visa
Hospitality - Drivers Licenses, Passports

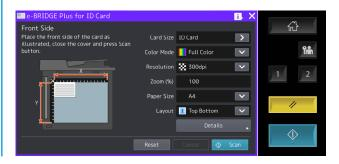
Telecommunications - Drivers Licenses, Passports



INTUITIVE USER EXPERIENCE

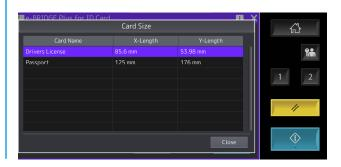
EASE OF USE

Working from the touch screen of your e-STUDIO MFP, simply interact with the user-friendly interface to scan both sides of a Drivers License, ID card or document such as a Passport to make a printed copy or scan.



DOCUMENT/PAPER SIZE

Original sizes are customisable to suit your documents. Various output sizes are also available.



PRINT SETTINGS AVAILABLE

Output destinations	Print, e-mail, network folder, USB (user selection options can be locked)
File formats	PDF/A
File resolution	200, 300, 400 dpi (user selection options can be locked)
ID Card/Document size	Customisable up to A4, A4-R (max 10)
Network folder	One touch customisable destinations (max 10)
E-mail address	Address book built-in (max 100 contacts)
Layout	Top to bottom, Left to right (user selection options can be locked)
Output size	A4, B5, LT, LG (user selection options can be locked)
No. of print sets	1-999
Colour Mode	Full colour, Grey scale (user selection options can be locked)
File annotation	Date/Time, User name, MFP serial number (configurable options)
Network folder protocol	SMB

FLEXIBLE OUTPUT

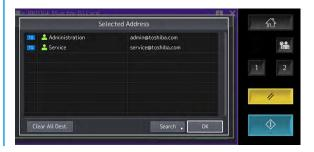
Once both sides of your job has been scanned you can chose to output to Print, E-mail, Folder or USB alone or even combine Print with other functions such as E-mail or Folder or USB.



BUILT-IN DESTINATION/ADDRESS

Selecting network folder or email addresses is a simple one touch function.





REQUIREMENTS

Toshiba e-STUDIO Multi-Function Printer (MFP) with e-BRIDGE Next architecture.



Want to know more? Go to <u>Toshiba-business.com.au/IDCard</u> or scan this QR code.

Call Toshiba for more information 1300 794 202

www.toshiba-business.com.au